

# **VLT® Automation Drive FC 360**

Dedicated drive for industrial applications in a compact, energy saving package.



The VLT® AutomationDrive FC 360 is a reliable, energy efficient and user-friendly solution placed in a price/performance sweet spot, making it a preferred choice for OEMs.

Designed to work in harsh and humid environments, the drive provides reliable operation in industries such as textile, plastic & rubber, metal work, material handling, food & beverage, and building materials.

The drive enables precise and efficient motor control of a wide range of industrial applications such as extruders, winders, conveyors, drawing benches, ring frame, texturizing, pumps, and fans.

The efficient cooling concept ensures there is no forced air over the printed circuit board, which improves reliability. Also, a removable fan makes it possible to clean the inside of the drive quickly and easily, thereby reducing the risk of downtime.

FC 360 reduces initial costs and effort with a wide range of built-in features that simplify installation and commissioning, including an EMC filter, built-in brake chopper up to 22kW, and a user-friendly graphic LCP that supports English and Chinese.

A built-in DC choke reduces harmonics to less than 43% ThiD, significantly extending the lifetime of the DC capacitors. Application selection guides enable users to set up common applications easily.

#### **Product range**

#### **Enclosure ratings**

IP 20

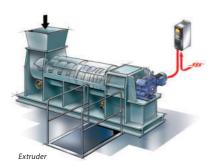
| 450             | ka |
|-----------------|----|
| TJU             | Ky |
| force at 0.6 Hz |    |

The high torque performance of the 0.75 kW VLT® AutomationDrive FC 360 fully meets the demands of the tensile tester machine at Saumya Technocrates in India.

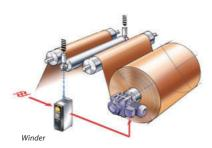
| Feature   | Benefit  |  |  |  |
|---|--|--|--|--|
| Reliable  | Maximum Uptime   |  |  |  |
| Max ambient temp $50^{\circ}\text{C}$ (up to $45^{\circ}\text{C}$ without derating in normal operation) | Reliable operation in many environments                              |  |  |  |
| Coated PCB  | Prepared for harsh environments                                      |  |  |  |
| Unique cooling concept with no forced air flow over electronics   | Unequalled robustness - maximum uptime                               |  |  |  |
| User friendly   | Saves commissioning and operating cost                               |  |  |  |
| Graphic LCP supporting English and Chinese  | Easy setup   |  |  |  |
| Enhanced Numeric LCP  | Easy setup   |  |  |  |
| Application selection and guidance  | Easy commissioning   |  |  |  |
| Removable cooling fan   | Fast cleaning and extended lifetime                                  |  |  |  |
| Integrated DC choke   | Small power cables, less harmonics                                   |  |  |  |
| Built-in EMC filter   | Meets class C3   |  |  |  |
| Versatile   | Energy saving  |  |  |  |
| Automatic Energy Optimizer function   | Saves 5-15% energy and reduces operation costs                       |  |  |  |
| Built-in PID controller   | Eliminates external controller                                       |  |  |  |
| Feed-forward PID  | Higher stability for workbench                                       |  |  |  |
| Kinetic backup  | Controlled ramp down at mains fail can reduce material waste         |  |  |  |
| Built-in brake chopper up to 22kW   | Saves panel space and cost (no need to buy external braking chopper) |  |  |  |

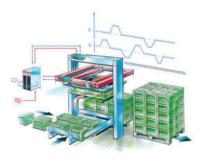












Material handling

### **Specifications**

| Mains supply (L1, L2, L3)            |   |
|--------------------------------------|---|
| Supply voltage                       | 380 - 480V -15%/+10%  |
| Supply frequency                     | 50/60Hz   |
| Displacement Power Factor(cos φ)     | near unity (>0.98)  |
| Switching on input supply L1, L2, L3 | "max 2 times/min. (0.37-7.5kW)<br>max 1 times/min. (11-75kW)" |

| Output data (U, V, W) |                            |
|-----------------------|----------------------------|
| Output voltage        | 0 - 100% of supply voltage |
| Switching on output   | Unlimited                  |
| Ramp times            | 0.01 - 3600s               |
| Frequency range       | 0 - 500Hz                  |

| Programmable Digital inputs (outputs)                        |  |  |  |
|--|--|--|--|
| Digital inputs (outputs)                                     | 7 (2 can be configured as digital outputs) |  |  |
| Logic  | PNP or NPN                                 |  |  |
| Logic PNP or NPN Voltage level 0-24 V DC                     |  |  |  |
| Note: Two digital outputs can be configured as pulse outputs |  |  |  |

| 3                    | - · · · · · · · · · · · · · · · · · · · |
|----------------------|---|
| Pulse/encoder inputs |   |
| Pulse/encoder inputs | 1/2                                     |
| Voltage level        | 0-24 V DC                               |
|                      |   |

Note: One digital input can be configured as pulse input. Two digital inputs can be configured as encoder inputs

| Programmable Analog inputs                                  |                         |  |  |
|---|-------------------------|--|--|
| Analog inputs   | 2                       |  |  |
| Modes   | Voltage or current      |  |  |
| Voltage level   | 0 to +10V (scaleable)   |  |  |
| Current level   | 0/4 to 20mA (scaleable) |  |  |
| Programmable Analog outputs (can be used as digital output) |                         |  |  |

| Analog outputs                 | 2           |
|--------------------------------|-------------|
| Current range at analog output | 0/4 to 20mA |

| Programmable Relay outputs |   |
|----------------------------|---|
| Relay outputs              | 2 |
| Approvals                  |   |

#### Approvals CE, UL

## Communication FC Protocol, Modbus RTU, Profibus (option), ProfiNet (option)

#### **Dimensions**

| Voltage [V]               | JI        | J2        | J3                                      | J4        | J5        | J6           | - 37  |
|---------------------------|-----------|-----------|---|-----------|-----------|--------------|-------|
| 380-480                   | 0.37-2.2  | 3.0-5.5   | 7.5                                     | 11-15     | 18.5-22   | 30-45        | 55-75 |
| Dimensions [mm]           |           | √ a       | B B C C C C C C C C C C C C C C C C C C |           |           | D 130BC49.10 |       |
| Height A                  | 210       | 272.5     | 272.5                                   | 320       | 410       | 520          | 550   |
| Width B                   | 75        | 90        | 115                                     | 135       | 150       | 233          | 308   |
| Depth C<br>with option B) | 168 (181) | 168 (181) | 168 (181)                               | 245 (258) | 245 (258) | 242          | 332   |

#### Danfoss